
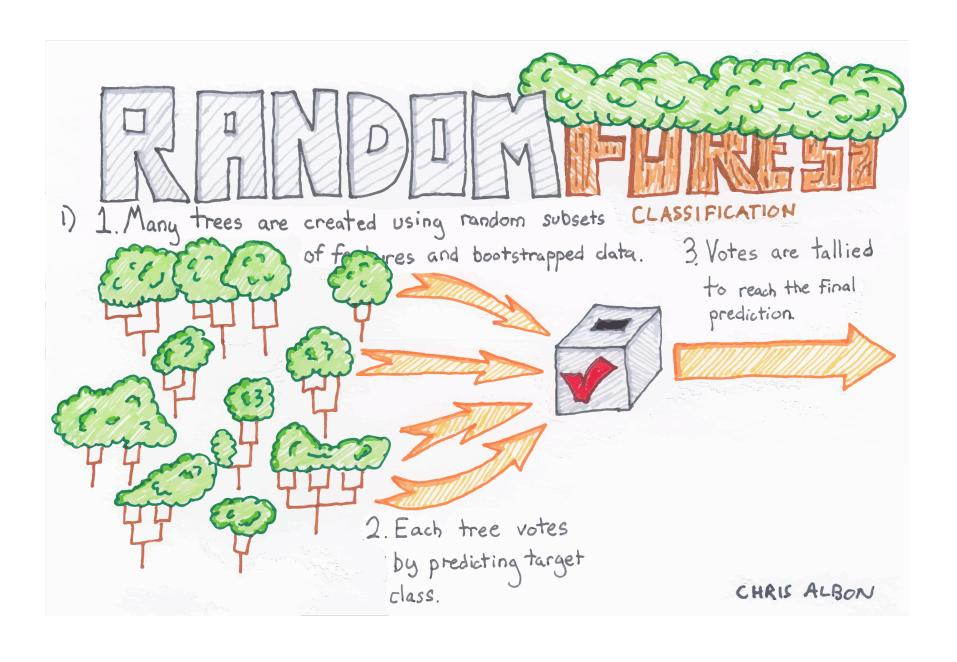
What's better than a tree?

Random Forest



- Can often improve performance of decision tree classifiers using a set of decision trees (a forest)
- Each tree trained on a random subset of training data
- Classify a data instance using all trees
- Combine answers to make classification
 - -E.g., vote for most common class



cf. Wisdom of the Crowd

- Statistician Francis Galton observed a 1906 contest to guess an ox's weight at a country fair. 800 people entered. He noted that their average guess (1,197lb) was very close to the actual weight (1,198lb)
- When getting human annotations training data for machine learning, standard practice is get ≥ 3 annotations and take majority vote

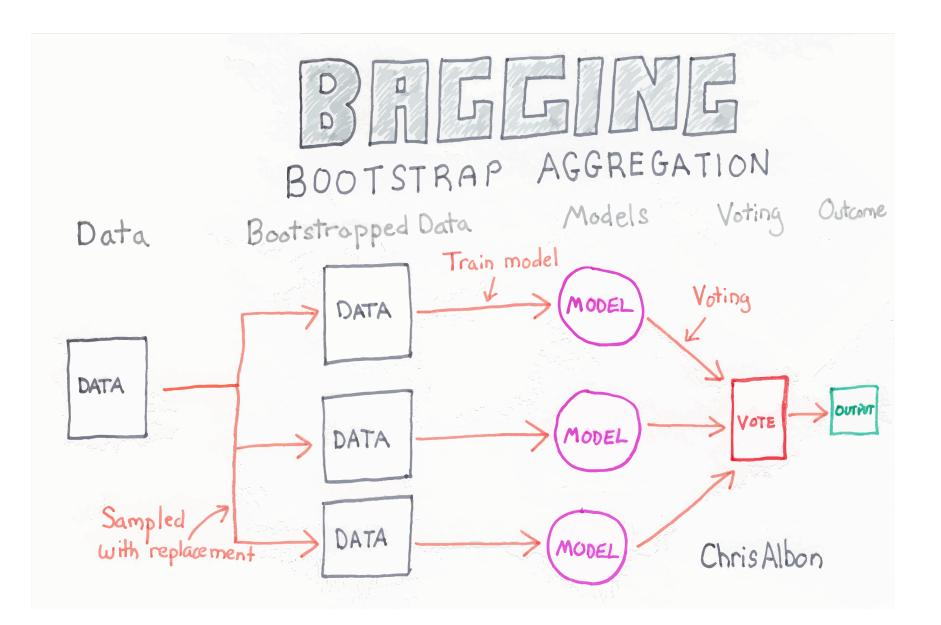
Random Forests Benefits

- Decision trees not the strongest modeling approach
- Random forests make them much stronger
- •=> more **robust** than a single decision tree
 - Limit overfitting to given dataset
 - Reduce errors due to training data bias
 - Stable performance if some noise added to training data

Bagging



- Idea can be used on any classifier!
- Improve classification by combining classifications of randomly selected training subsets
- Bagging = <u>Bootstrap aggregating</u>
 An <u>ensemble</u> meta-algorithm that can improve stability & accuracy of algorithms for statistical classification and regression
- Helps avoid overfitting
- AKA ensembling



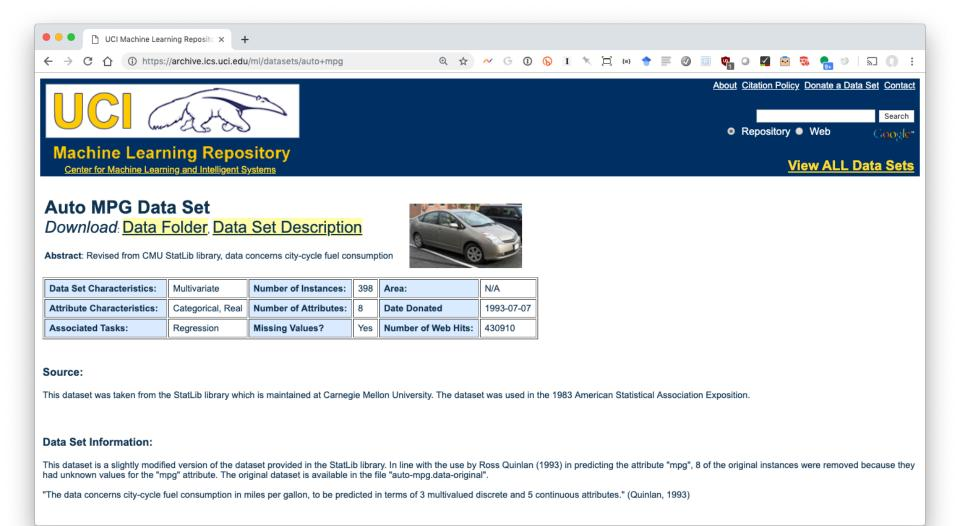
Choosing subsets of training data

- Classic bagging: select random subset of training instances with replacement
- Pasting: select random subset of training instances
- Random Subspaces: use all training instances, but with a random subset of features
- Random Patches: random subset of instances and random subset of features
- What's best? YMMV: depends on problem, training data, algorithm

Examples

- Two examples using Weka
 - -UCI Auto mpg prediction dataset
 - -UCI Adult income prediction dataset
- RandomForest improves over J48 for the smaller dataset, but not for the larger
- Takeaway: more data is always best

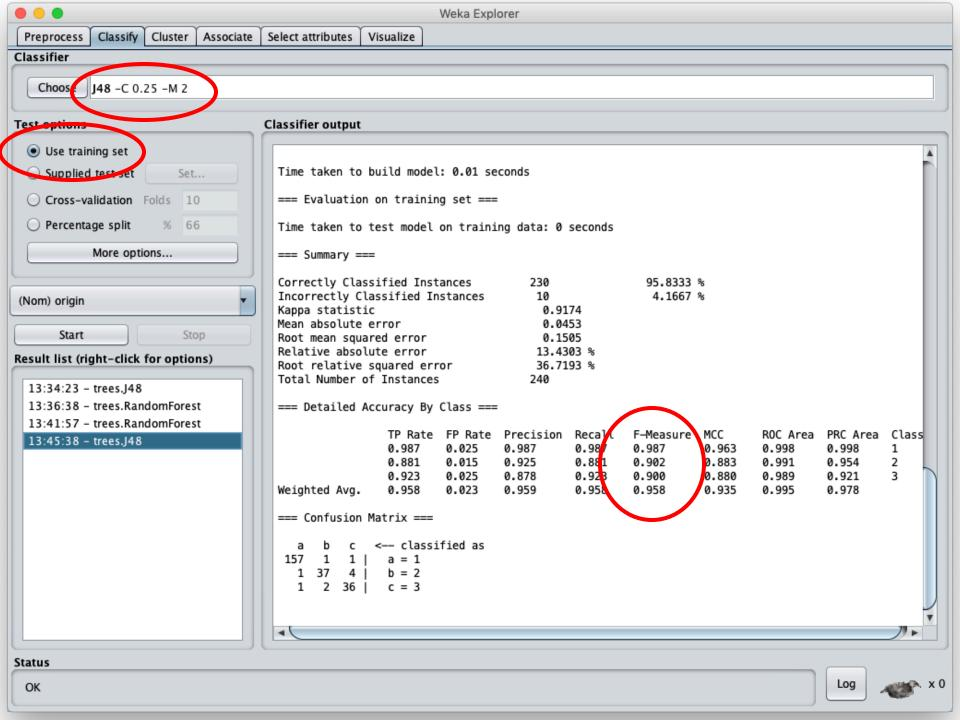
UCI Auto MGP Dataset (1)

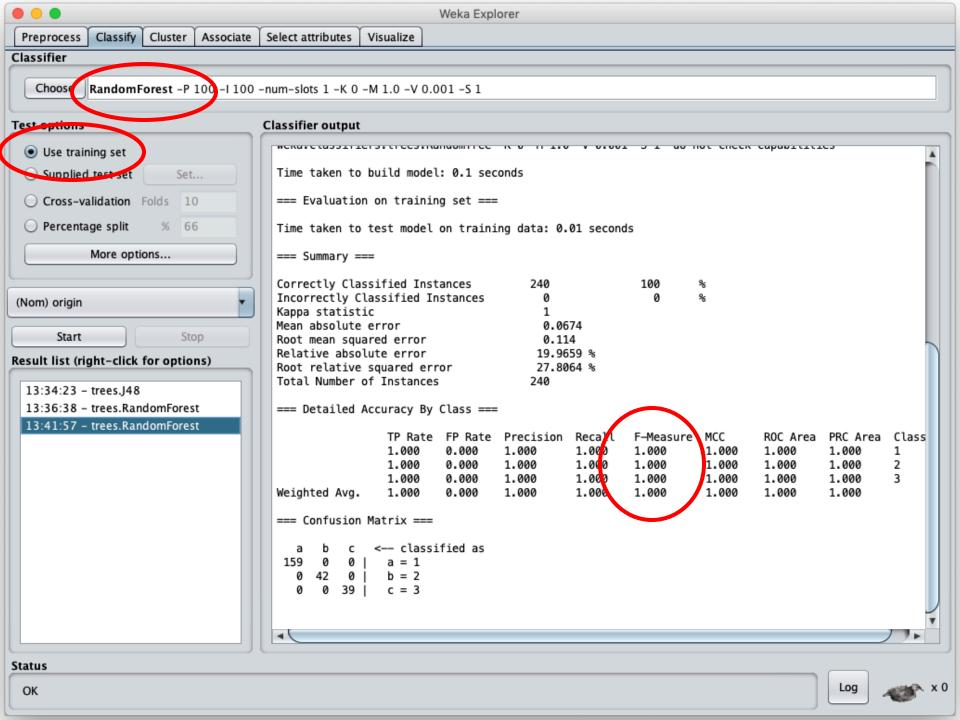


UCI Auto MGP Dataset (2)

- Data from 1983
- 398 instances
- Predict auto mpg from seven attributes:
 - Number of cylinders
 - Displacement
 - Horsepower
 - Weight
 - Acceleration
 - -Model year
 - Country of origin





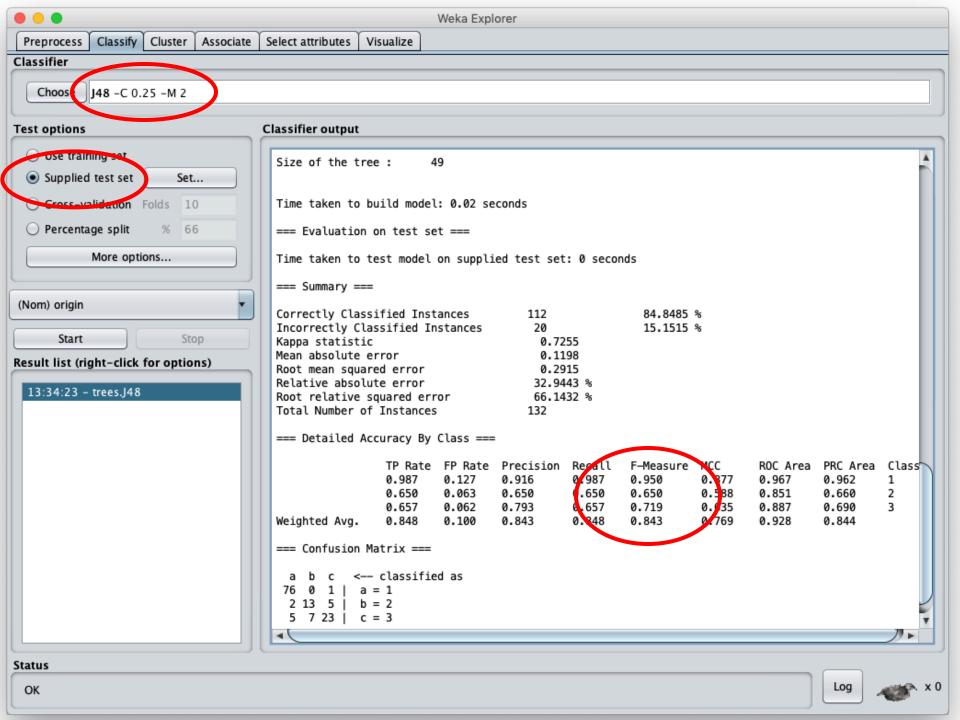


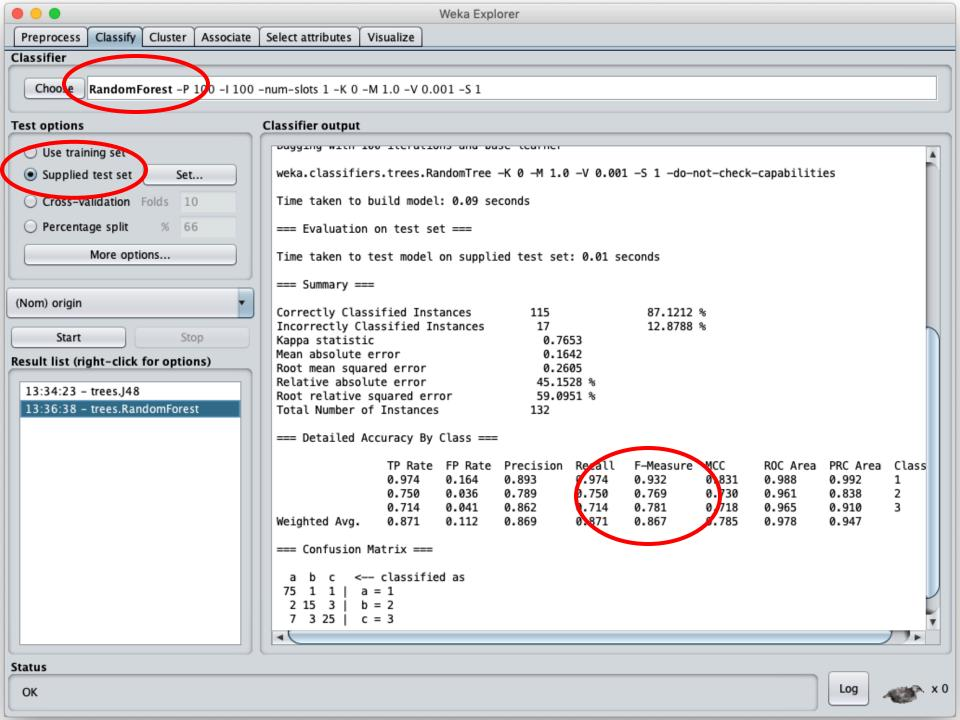
100% ... Wait, What?

- Results are too good to be true!
- ML results tend to be asymptotic
 - asymptotic lines approach a curve but never touch
- Closer you get to F1=1.0, the harder it is to improve
- What did we do wrong?

Results are too good

- Relatively small dataset allows construction of a DT model that does very well
- Using Random Forest still improves on it
- We trained and tested on the same data!
- Very poor methodology since it overfits to this particular training set
- This training dataset has a separate test data set
 - We can also try 10-fold cross validation

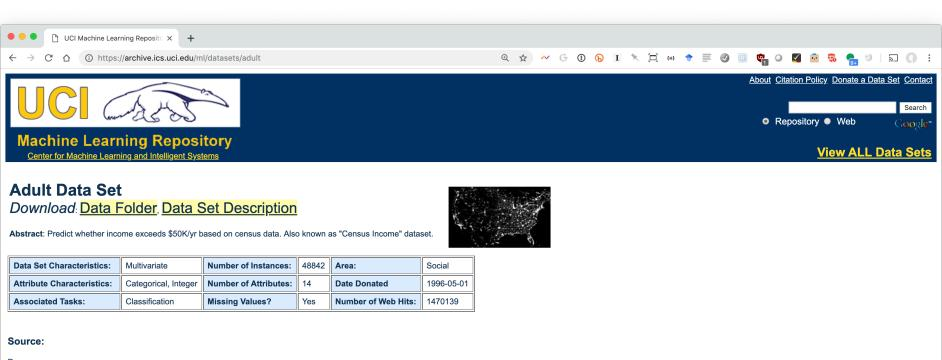




AUTO MPG Results (2)

- Using an independent test set shows more realistic balanced F1 score of .843
- Using Random Forest raises this to .867
- While the increase is not large, it is probably statistically significant
- F1 scores this high are difficult to increase dramatically
 - -Human scores for many tasks are often in this range (i.e. 0.8 0.9)

UCI Adult Dataset (1)



Donor:

Ronny Kohavi and Barry Becker Data Mining and Visualization Silicon Graphics. e-mail: ronnyk '@' live.com for questions.

Data Set Information:

Extraction was done by Barry Becker from the 1994 Census database. A set of reasonably clean records was extracted using the following conditions: ((AAGE>16) && (AGI>100) && (AFNLWGT>1)&& (HRSWK>0))

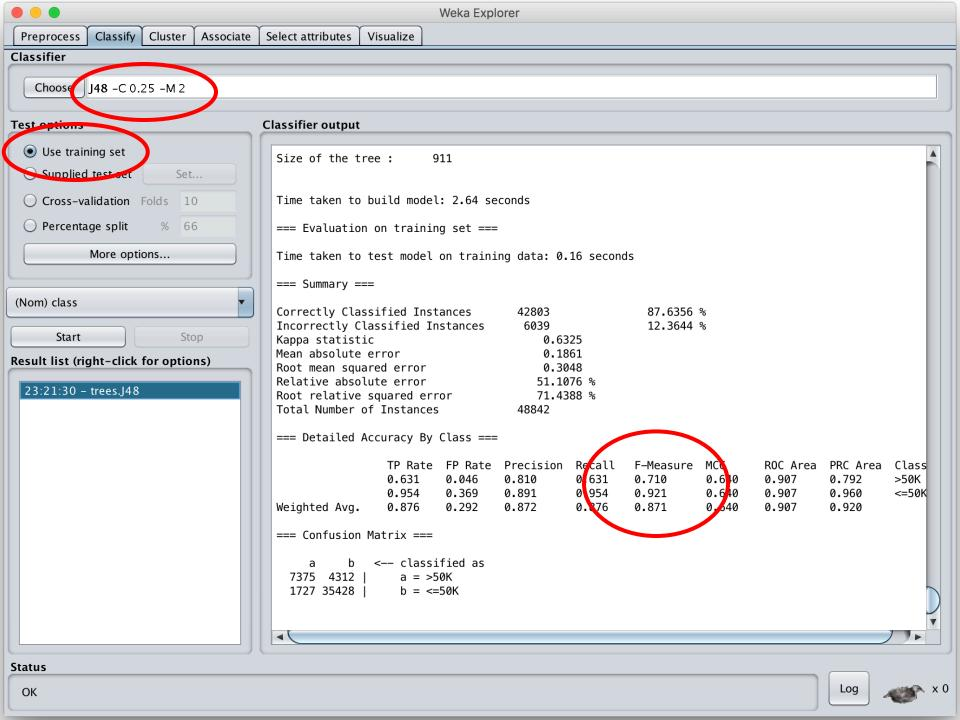
Prediction task is to determine whether a person makes over 50K a year.

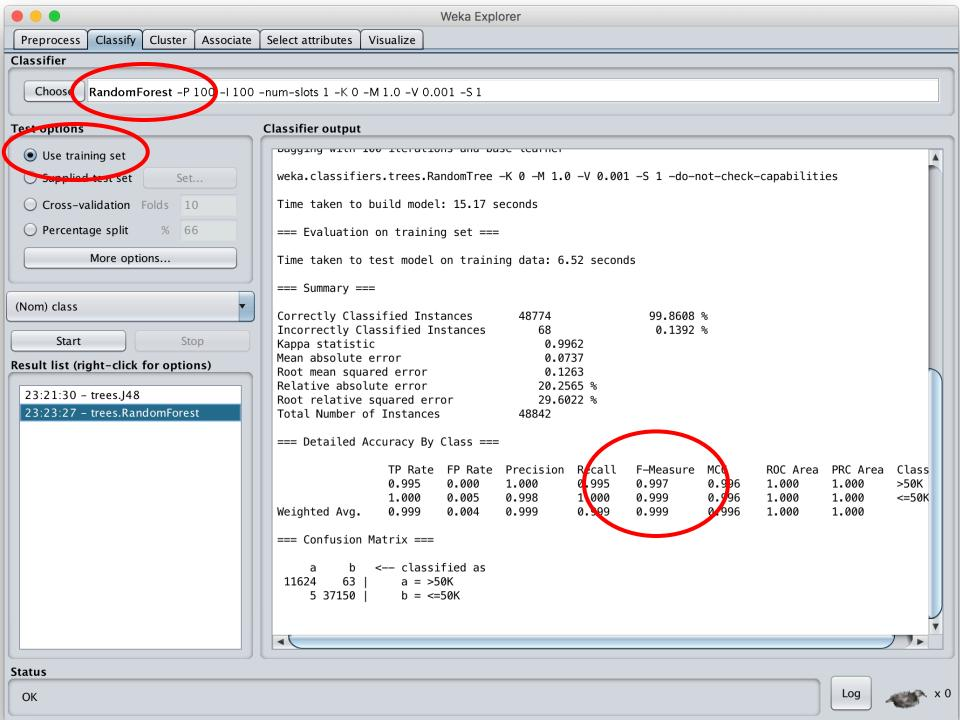
Attribute Information:

Listing of attributes:

UCI Adult Dataset (2)

- Data on adults from 1994 census data
- Large dataset with 48,842 instances
- Predict if person makes over \$50K/year
 - Equivalent to ~\$88K/year in 2020
- 14 features including age, education, marital status, occupation, race, sex, native country, ...
 - Mixture of numeric (e.g., age) and nominal (e.g., occupation) values





Result

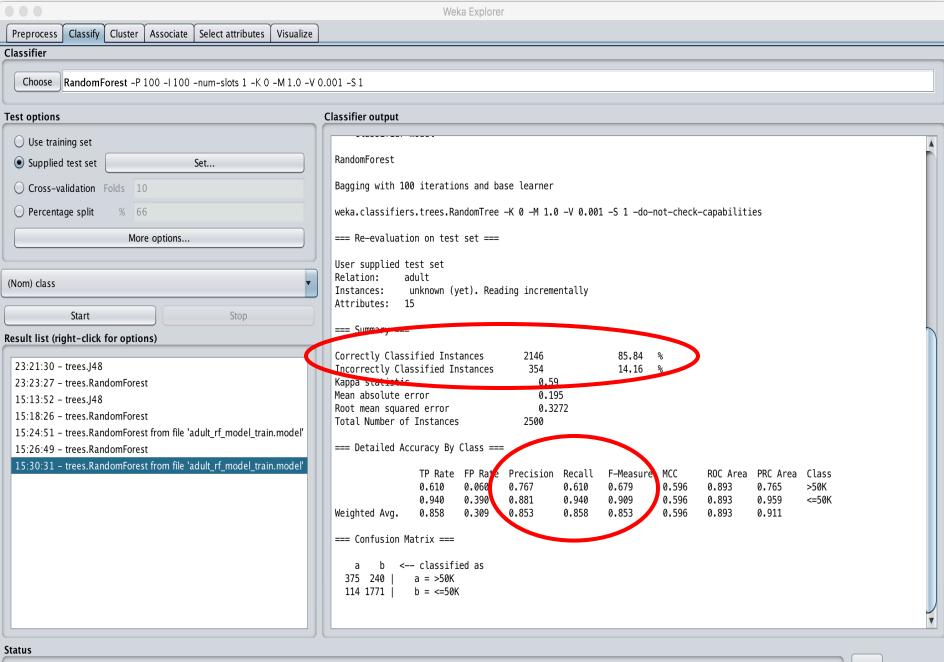
- Significant increase on F1 scores when both trained and evaluated on training set
- This is considered to be poor methodology since it overfits to the particular training set

Create train and test collection

- Train has ~95% of data, test 5%
- Trained models for J48 and random forest using train dataset
- Tested on test data set
- Results were that random forest was (at best) about the same as J48
- Large dataset reduced problem of overfitting, so random forest did not help

Status





OK

Conclusions

- Bagging can help, especially if amount of training data adequate, but not as large as it should be
- While we explore it using decision trees, it can be applied to any classifier
 - -Scikit-learn has a general module for bagging
- In general, using any of several ensemble approaches to classification is often very helpful

Conclusions

- Wait, there's more...
- A classification problem can change over time
 - E.g.: recognizing a spam message from its content and metadata
- We showed that an ensemble approach can detect a change in the nature of spam
 - Which tells us its time to retrain with new data
 - D. Chinavle, P. Kolari, T. Oates, and T. Finin, Ensembles in Adversarial Classification for Spam, ACM CIKM, 2009. link

Recognizing Concept Drift

- Build ensemble of five models to classify spam comments left on a blog at time T1
- Note the relative level of agreement
- Detect when one of the models starts to diverge from the others with at time T2
 - -Time to get new data and retrain
 - Examining disagreements can be enlightening
- Used temporal data spanning several years to prove effectiveness
 - -E.g., spam moved from *viagra* to *weight loss*